

Product Brief

JMS586U USB 3.2 Gen 2x2 to x2 PCIe Gen 3x2 Bridge Controller with Clone/Erase/PM

Document No.: PDB-00000010 / Revision: 1.00 / Date: 12/15/2021

JMicron Technology Corporation

1F, No. 13, Innovation Road 1, Science-Based Industrial Park, Hsinchu, Taiwan 300, R.O.C. Tel: 886-3-5797389 Fax: 886-3-5799566 Email: sales@jmicron.com Website: http://www.jmicron.com Copyright © 2021, JMicron Technology Corp. All Rights Reserved.

Printed in Taiwan 2021

JMicron and the JMicron Logo are trademarks of JMicron Technology Corporation in Taiwan and/or other countries.

Other company, product and service names may be trademarks or service marks of others.

All information contained in this document is subject to change without notice. The products described in this document are NOT intended for use implantation or other life supports application where malfunction may result in injury or death to persons. The information contained in this document does not affect or change JMicron's product specification or warranties. Nothing in this document shall operate as an express or implied license or environments, and is presented as an illustration. The results obtained in other operating environments may vary.

THE INFORMATION CONTAINED IN THIS DOCUMENT IS PROVIDED ON AN "AS IS" BASIS. In no event will JMicron be liable for damages arising directly or indirectly from any use of the information contained in this document.

For more information on JMicron products, please visit the JMicron web site at http://www.JMicron.com or send e-mail to sales@jmicron.com.

JMicron Technology Corporation 1F, No.13, Innovation Road 1, Science-Based Industrial Park, Hsinchu, Taiwan 300, R.O.C. Tel: 886-3-5797389 Fax: 886-3-5799566

Revision 1.00

The information contained in this document is the exclusive property of JMicron Technology Corporation and shall not be used, collected, reproduced, distributed and/or disclosed in whole or in part without prior written permission of JMicron Technology Corporation.

Revision History

Revision	Effective	Description of revision		Author
number	date	Reference	Description of change	Autio
0.01	04/16/2021		Initial release	Joe Chang
1.00	12/15/2021	Section 2 Section 5	Revised Features section Revised Package Dimension section	Katrina Mo

The information contained in this document is the exclusive property of JMicron Technology Corporation and shall not be used, collected, reproduced, distributed and/or disclosed in whole or in part without prior written permission of JMicron Technology Corporation.



Table of Contents

Re	Revision History2						
Та	Fable of Contents						
1	Ove	rview	4				
2	Fea	tures	5				
	2.1	General Features	5				
	2.2	Universal Serial Bus	5				
	2.3	PCI Express	5				
	2.4	PCIe SSD Duplicator and Eraser	6				
3	Blo	ck Diagram	7				
4	4 Application						
5	Pac	kage Dimension	9				

Figure List

Figure 1	Block Diagram – JMS586U	7
Figure 2	Application Scenario	8
Figure 3	Package Outline Drawing of QFN100 10x10mm ²	9

1 Overview

JMS586U is a bridge controller between a USB host and storage devices with a PCIe interface. The upstream port supports USB connectivity and is compliant with the USB 3.2 Gen 2x2 standard with data rates up to 20Gb/s. The downstream port supports two PCIe Gen 3x2 ports, and able to be configured to either (1) both ports compatible with NVMe, or (2) Port0 is AHCI and Port1 is NVMe. They can be connected to PCIe storage devices at data rates up to 32Gb/s, such as SSDs and CFexpress cards.

For better data safety, JMS586U supports the Clone function, which enables to perfectly copy everything from one drive to another. The function of Port Multiplier can be a cost-effective and convenient solution to expanding the scalability of storage.

JMS586U integrates USB Type-C[™] configuration channel (CC) logic. The device with JMS586U can use a USB Type-C[™] connector without adding any additional peripheral part. JMS586U can also support external Power Delivery controller to build Power Delivery (PD) enabled data storage device. The data storage devices with large capacity SSD can accept the electrical power from sources of energy, such as hosts acting as a power provider of USB PD to supply sufficient electricity to the device after they negotiate with each other.

JMS586U supports TRIM to the SSD and can transmit and receive data by both of the USB Mass Storage Class Bulk-Only Transport (BOT) and USB Attached SCSI Protocol (UASP) to and from the host respectively. The data storage devices can achieve its summit of performance by taking advantage of these built-in unmatched features.

JMS586U is well equipped for power management that it can meet a wide variety of power requirements from different scales of data storage systems: those for data center, network attached storage (NAS) system, and portable SSDs, and even those for thumb-sized Internet-of-Things (IoT) devices.

JMS586U is a new product that almost reaches USB 3.2 Gen 2x2 line bandwidth. Using JMS586U, the security system can transfer higher quality video, such as 4K or even 8K, and quicker to their data storage devices than ever..

Revision 1.00

The information contained in this document is the exclusive property of JMicron Technology Corporation and shall not be used, collected, reproduced, distributed and/or disclosed in whole or in part without prior written permission of JMicron Technology Corporation.

2 Features

2.1 General Features

- USB 3.2 Gen 2x2 to two PCIe Gen 3x2 Bridge
- Design for Windows 7, Windows 10 and MAC 10.10.5 or later version
- Support firmware download through USB 2.0 / USB 3.2
- Support 25 GPIOs for customization
- Support SPI/I2C/UART/LED control with PWM
- Support 3.3V I/O
- Support 25MHz external crystal
- QFN100 10x10mm² package

2.2 Universal Serial Bus

- Comply with USB 3.2 Gen 2x2 Specification
- Support USB 3.2 Gen 2x2, up to 20Gb/s
- Integrate with USB Type-CTM multiplexer & configuration channel (CC) logic
- Support USB 2.0 / USB 3.2 Gen 1/ Gen 2 power saving mode
- Comply with USB Mass Storage Class, Bulk-Only Transport Specification (Revision 1.0)
- Comply with USB Attached SCSI Protocol (UASP) Specification (Revision 4)
- Support external SPI NVRAM for Vendor VID/PID of USB2.0/USB 3.2 Gen 1/2 device controller
- Support SCSI command translation to NVM Express
- Support SCSC command translation to AHCI

2.3 PCI Express

- Comply with PCI Express Base Specification Revision 3.1a
- Comply with NVM Express 1.4
- Comply with AHCI 1.3.1
- Support two PCIe Gen 3x2, each up to 16Gb/s
- Support TRIM to the SSD
- Support NVM Express standard command set
- Support SCSI to NVM Express pass-through command
- Support AHCI standard command set
- Support SCSI to AHCI ATA pass-through command

Revision 1.00

The information contained in this document is the exclusive property of JMicron Technology Corporation and shall not be used, collected, reproduced, distributed and/or disclosed in whole or in part without prior written permission of JMicron Technology Corporation.

2.4 PCIe SSD Duplicator and Eraser

- Support one button clone copy and one button erase in offline mode
- Support read error skip at the source drive
- Support Intelligent Duplication Modes
 - --Whole disk clone
- Support Sanitization Methods
 - (1) Quick Erase: erase SSD index table in a few seconds
 - (2) Full Erase: erases the entire SSD with 0x00 or 0xFF
 - (3) DoD Erase Function
 - (4) Random Erase
- Support System Log

The information contained in this document is the exclusive property of JMicron Technology Corporation and shall not be used, collected, reproduced, distributed and/or disclosed in whole or in part without prior written permission of JMicron Technology Corporation.

3 Block Diagram

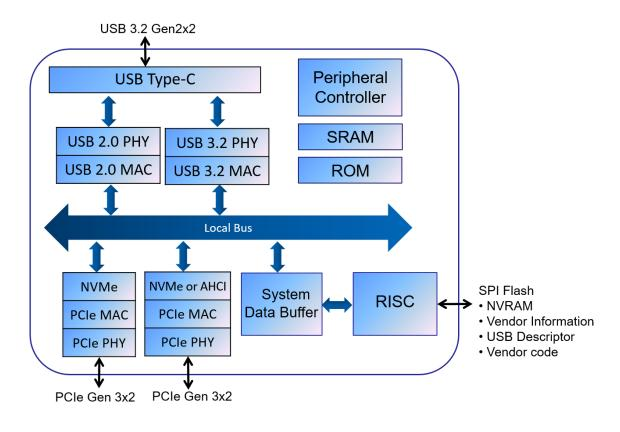


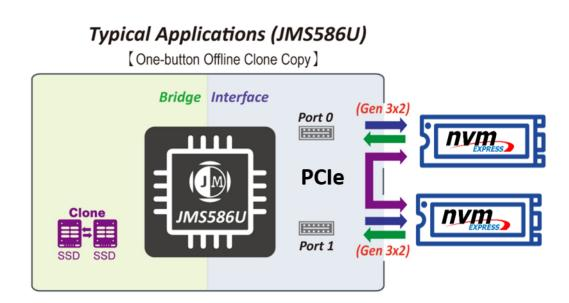
Figure 1 Block Diagram – JMS586U

Revision 1.00

Document No.: PDB-00000003

The information contained in this document is the exclusive property of JMicron Technology Corporation and shall not be used, collected, reproduced, distributed and/or disclosed in whole or in part without prior written permission of JMicron Technology Corporation.

4 Application



Typical Applications (JMS586U)

[One-button Offline Clone Copy]

Figure 2 Application Scenario

The information contained in this document is the exclusive property of JMicron Technology Corporation and shall not be used, collected, reproduced, distributed and/or disclosed in whole or in part without prior written permission of JMicron Technology Corporation.

5 Package Dimension

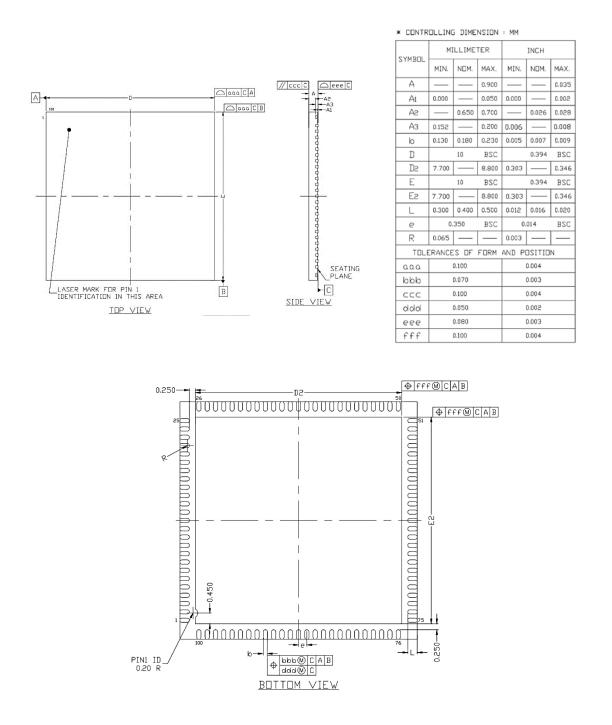


Figure 3 Package Outline Drawing of QFN100 10x10mm²

Revision 1.00

The information contained in this document is the exclusive property of JMicron Technology Corporation and shall not be used, collected, reproduced, distributed and/or disclosed in whole or in part without prior written permission of JMicron Technology Corporation.

How to Reach Us:

- Home Page: <u>http://www.jmicron.com</u>
- > Technical & Order Support: sales@jmicron.com

Revision 1.00



http://www.jmicron.com