

Product Brief

JMS586A USB 3.2 Gen 2x2 to PCIe Gen 3x2 Bridge Controller

Document No.: PDB-00000011 / Revision: 1.0 / Date: 12/10/2021

JMicron Technology Corporation

1F, No. 13, Innovation Road 1, Science-Based Industrial Park,

Hsinchu, Taiwan 300, R.O.C.

Tel: 886-3-5797389 Fax: 886-3-5799566

Email: sales@jmicron.com

Website: http://www.jmicron.com



Copyright © 2021, JMicron Technology Corp. All Rights Reserved.

Printed in Taiwan 2021

JMicron and the JMicron Logo are trademarks of JMicron Technology Corporation in Taiwan and/or other countries.

Other company, product and service names may be trademarks or service marks of others.

All information contained in this document is subject to change without notice. The products described in this document are NOT intended for use implantation or other life supports application where malfunction may result in injury or death to persons. The information contained in this document does not affect or change JMicron's product specification or warranties. Nothing in this document shall operate as an express or implied license or environments, and is presented as an illustration. The results obtained in other operating environments may vary.

THE INFORMATION CONTAINED IN THIS DOCUMENT IS PROVIDED ON AN "AS IS" BASIS. In no event will JMicron be liable for damages arising directly or indirectly from any use of the information contained in this document.

For more information on JMicron products, please visit the JMicron web site at http://www.JMicron.com or send e-mail to sales@jmicron.com.

JMicron Technology Corporation

1F, No.13, Innovation Road 1, Science-Based Industrial Park, Hsinchu, Taiwan 300, R.O.C.

Tel: 886-3-5797389 Fax: 886-3-5799566



Revision History

Revision	Effective date		Author	
number		Reference	Description of change	Autiloi
0.1	04/16/2021		Initial release	Joe Chang
1.0	12/10/2021	Section 1 Figure 2	Revised Overview section Revised Application Scenario diagram	Katrina Mo



Table of Contents

Re	evision History	2
	ble of Contentsble	
	Overview	
2	Features	5
	2.1 General Features	
	2.2 Universal Serial Bus	5
	2.3 PCI Express	5
3	Block Diagram	6
4	Application	7
5	Package Dimension	8

Figure List

Figure 1	BIOCK Diagram – JWISS86A	0
Figure 2	Application Scenario	7
Figure 3	Package Outline Drawing of QFN100 10x10mm ²	8



1 Overview

JMS586A is a bridge controller between a USB host and a storage device with a PCIe interface. The upstream port supports USB connectivity and is compliant with the USB 3.2 Gen 2x2 standard with data rates up to 20Gb/s. The downstream port supports either (1) one PCIe AHCI/NVMe Gen 3x2 port, or (2) Port0 is AHCI Gen 3x2 and Port1 is NVMe Gen 3x2. The PCIe interface can be connected to PCIe storage devices at data rates up to 16Gb/s, such as SSDs. JMS586A is built for the DIY recycle market that targeting to the PCIe AHCI SSD. It can perfectly support the AHCI and NVMe SSD in the market.

JMS586A integrates USB Type-C[™] configuration channel (CC) logic. The device with JMS586A can use a USB Type-C[™] connector without adding any additional peripheral part. JMS586A can also support external Power Delivery controller to build Power Delivery (PD) enabled data storage device. The data storage devices with large capacity SSD can accept the electrical power from sources of energy, such as hosts acting as a power provider of USB PD to supply sufficient electricity to the device after they negotiate with each other.

JMS586A supports TRIM to the SSD and can transmit and receive data by both of the USB Mass Storage Class Bulk-Only Transport (BOT) and USB Attached SCSI Protocol (UASP) to and from the host respectively. The data storage devices can achieve its summit of performance by taking advantage of these built-in unmatched features.



2 Features

2.1 General Features

- USB 3.2 Gen 2x2 to PCle Gen 3x2 or 2x PCle Gen 3x2 Bridge
- Design for Windows 7, Windows 10 and MAC 10.10.5 or later version
- Support firmware download through USB 2.0 / USB 3.2
- Support 25 GPIOs for customization
- Support SPI/I2C/UART/LED control with PWM
- Support 3.3V I/O
- Support 25MHz external crystal
- QFN100 10x10mm² package

2.2 Universal Serial Bus

- Comply with USB 3.2 Gen 2x2 Specification
- Support USB 3.2 Gen 2x2, up to 20Gb/s
- Integrate with USB Type-CTM multiplexer & configuration channel (CC) logic
- Support USB 2.0/USB 3.2 Gen 1/2 power saving mode
- Comply with USB Mass Storage Class, Bulk-Only Transport Specification (Revision 1.0)
- Comply with USB Attached SCSI Protocol (UASP) Specification (Revision 4)
- Support external SPI NVRAM for Vendor VID/PID of USB 2.0/USB 3.2 Gen 1/2 device controller
- Support SCSI command translation to NVM Express
- Support SCSC command translation to AHCI

2.3 PCI Express

- Comply with PCI Express Base Specification Revision 3.1a
- Comply with AHCI 1.3.1
- Comply with NVM Express 1.4
- Support PCle0 Gen 3x2, up to 16Gb/s
- Support PCle1 Gen 3x2, up to 16Gb/s
- Support TRIM to the SSD
- Support AHCI standard command set
- Support SCSI to AHCI ATA pass-through command
- Support NVMe standard command set
- Support SCSI to NVM Express pass-through command

3 Block Diagram

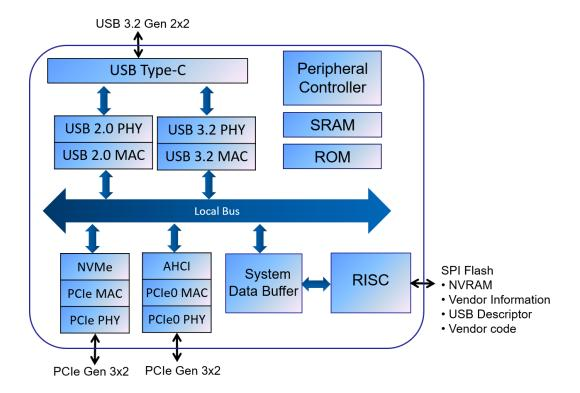
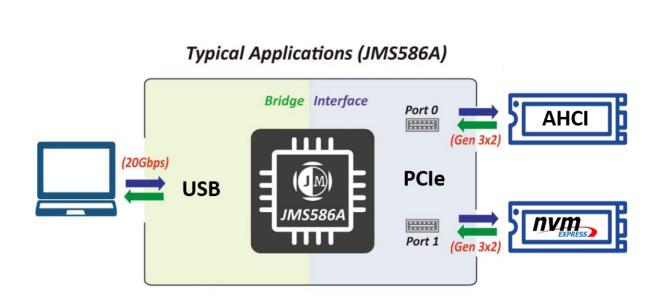


Figure 1 Block Diagram - JMS586A

4 Application



Typical Applications (JMS586A)

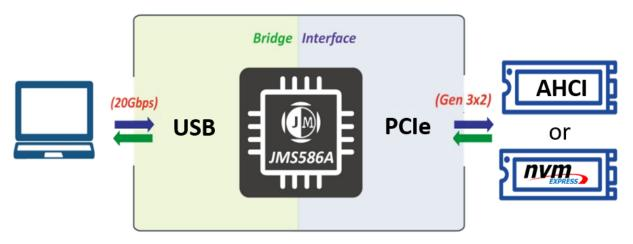
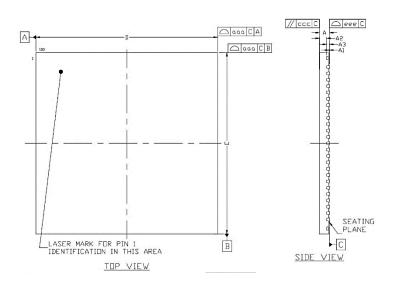


Figure 2 Application Scenario

5 Package Dimension



* CONTROLLING DIMENSION : MM								
SYMBOL	MILLIMETER			INCH				
SIMBUL	MIN.	N□M.	MAX.	MIN.	N□M.	MAX.		
Α	_	_	0.900	_	_	0.035		
Aı	0.000	_	0.050	0.000	_	0.002		
Az	_	0.650	0.700	_	0.026	0.028		
Аз	0.152	_	0.200	0.006	_	0.008		
b	0.130	0.180	0.230	0.005	0.007	0.009		
D		10	BSC		0.394	BSC		
De	7.700	—	8.800	0.303	_	0.346		
E		10	BSC		0.394	BSC		
Ea	7.700	_	8.800	0.303	_	0.346		
L	0.300	0.400	0.500	0.012	0.016	0.020		
е	0.350		BSC	0.	0.014			
R	0.065	_	_	0.003	_	_		
TOLERANCES OF FORM AND POSITION						N		
aaa	a.a.a 0.100			0.004				
bbb 0.070				0.003				
CCC 0.100				0.004				
ddd 0.050			0.002					
666 0.080				0.003				
fff		0.100		0.004				

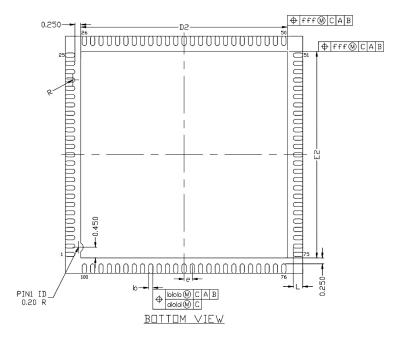


Figure 3 Package Outline Drawing of QFN100 10x10mm²



How to Reach Us:

➤ Home Page: http://www.jmicron.com

> Technical & Order Support: sales@jmicron.com

